

#### perfSONAR new Opensearch backend

Luan Rios (RNP)

3rd European perfSONAR User Workshop organized by GÉANT Project

perfSONAR is developed by a partnership of



©2022 The perfSONAR Project and its Contributors • Licensed CC BY-SA 4.0 • https://www.perfsonar.net



# perfSONAR 5.0 Context

- Bump from 3.X to 4.X was almost 5 years ago
- Enough of a change we thought was right time to go from 4.X to 5.X
- Multiple things going into perfSONAR 5.0, but this talk is mostly going to be focused on the archiving of measurements since that's the biggest change





# Motivation for backend refactoring

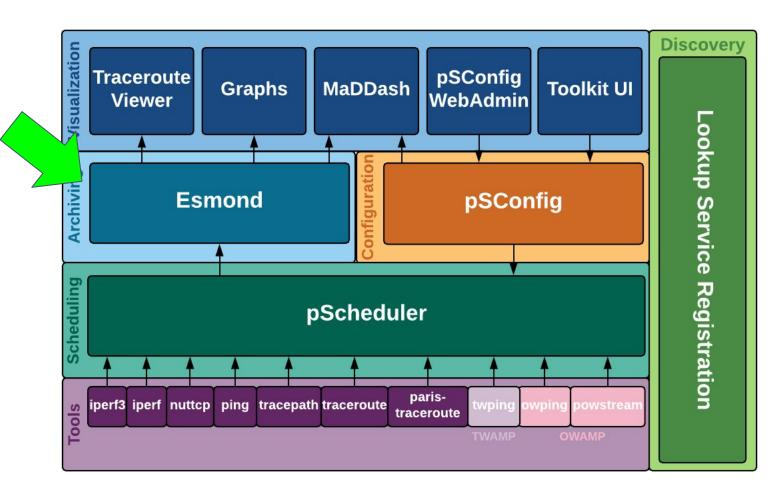
- At some point problems get complicated enough you want to be able to easily integrate with other data such as:
  - Interfaces stats (e.g. SNMP)
  - Flow
  - Optical
  - More...
- These are hard problems, but we think we can better position perfSONAR for this type of integration
- It starts with the metadata and data that we *archive*





# What do we mean by an archive?

- Archive is where we store measurements long-term
- Archive is where visualizations get their data

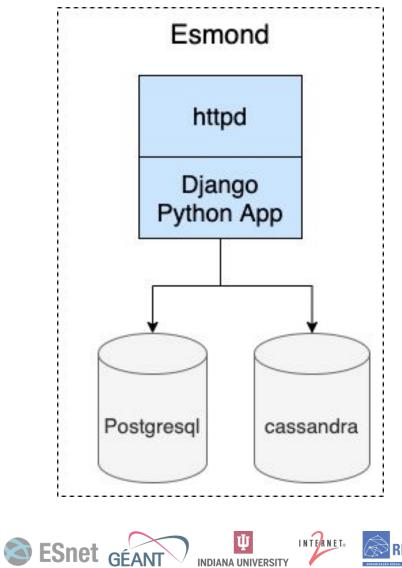






# What is Esmond?

- Default archive that most users run
- Django app with custom REST API
- Use two backend databases
  - PostgreSQL
  - Cassandra







# Why replace esmond?

- Many good open source options for time-series storage
  - Rich query languages
  - Integration with off-the-shelf visualization platforms
  - Better support for backups, scaling, etc
  - Cloud vs On-Prem Deployments
- Stability
  - Cassandra one of the main source of issues on user list
- Maintainability
  - Less custom code
- Community successes from which we can learn
  - WLCG
  - NetSage



#### **perfS NAR**

#### Elasticsearch, Logstash, Kibana (ELK) and Grafana

- Elasticsearch Stores and indexes documents and lets you do searches
- Logstash Accepts input from lots of different sources, enriches with location data and more, can output it to different places (like Elasticsearch)
- Kibana Visualizes data in elasticsearch
- Grafana\* Visualization platform for ElasticSearch and more







# **Elastic Licensing Changes**

- Elastic has always had a tiered licensing model:
  - The core of Elasticsearch and Kibana were Apache 2.0 just like perfSONAR
  - Some of the features fell under their their "Basic" license which was free but they didn't necessarily share the source. This includes many of their auth features, rollups, etc.
  - Advanced features such as more alerting plugins, field level access control, built-in anomaly detection using ML fel under their commercial license.
- Enter Amazon's OpenDistro (now named OpenSearch)
  - In 2019, Amazon decided to build a service out of Elasticsearch using the bits of code under Apache 2.0 and re-implement the feature themselves in the other tiers. They called this implementation OpenDistro.
  - Since 2019, whenever Elastic did a release, OpenDistro would merge in the changes. They've maintainers API compatibility and have tried to make things compatible.
- Earlier this year Elastic decided they didn't like Amazon making money off their product without them getting a cut, so switched Elasticsearch and Kibana to Server Side Public License (SSPL)
  - Further added license checks to Logstash to make things more challenging







# **Moving to OpenSearch**

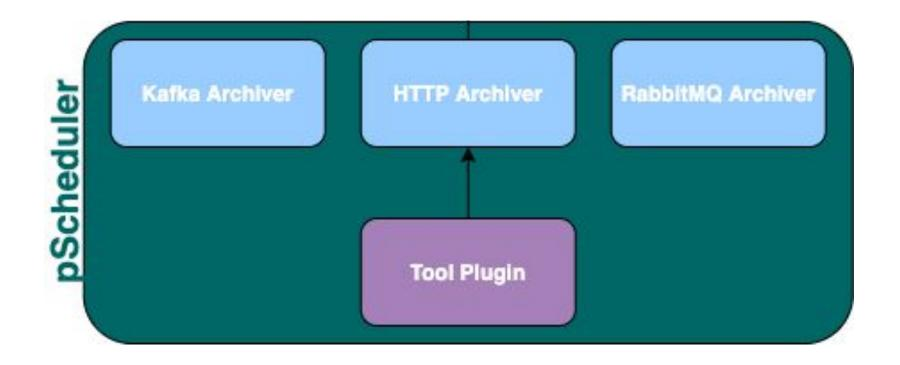
 Default perfSONAR bundles will rely on OpenSearch







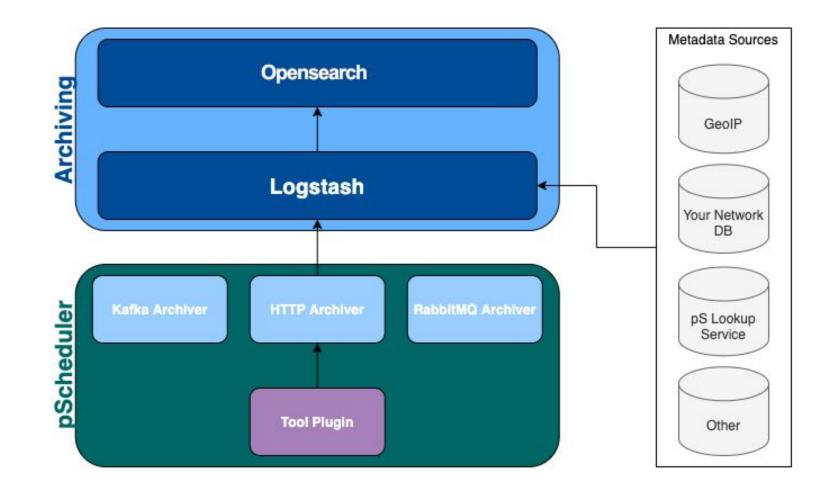
#### **The Software Pieces**







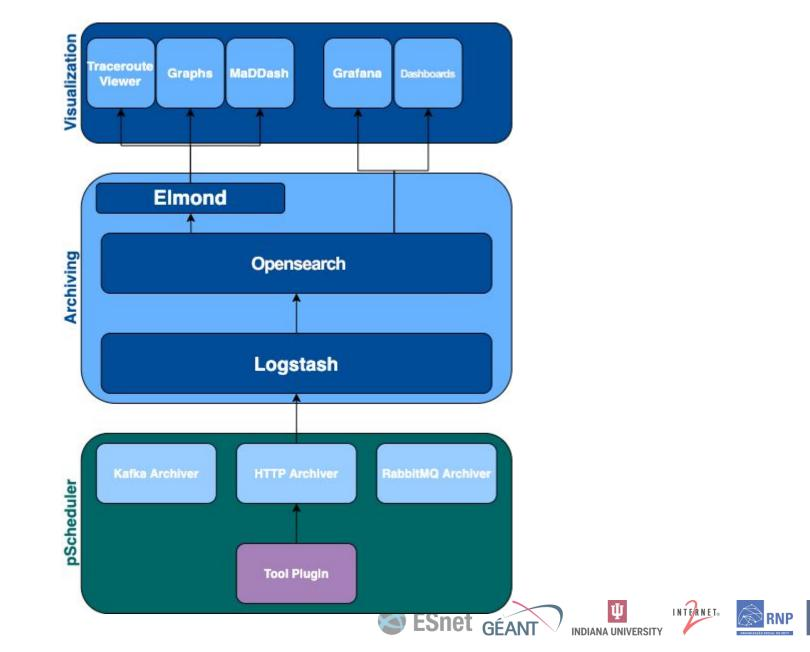
#### **The Software Pieces**





#### **The Software Pieces**








# How does this fit together?

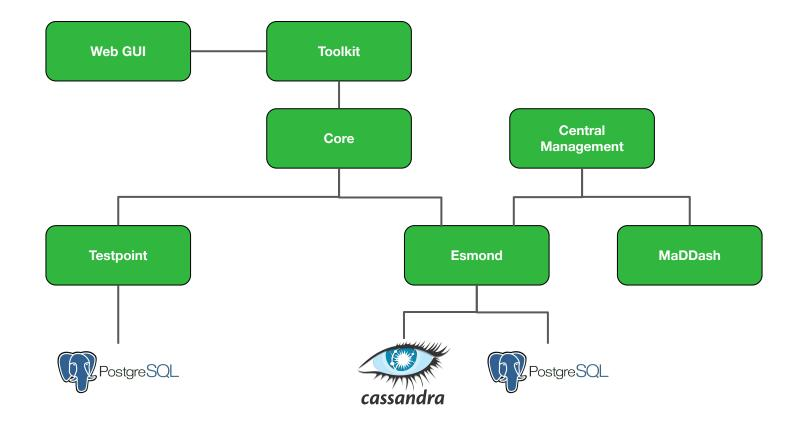
- Multiple new parts, but not a radical shift in architecture
- New components map to existing bundles







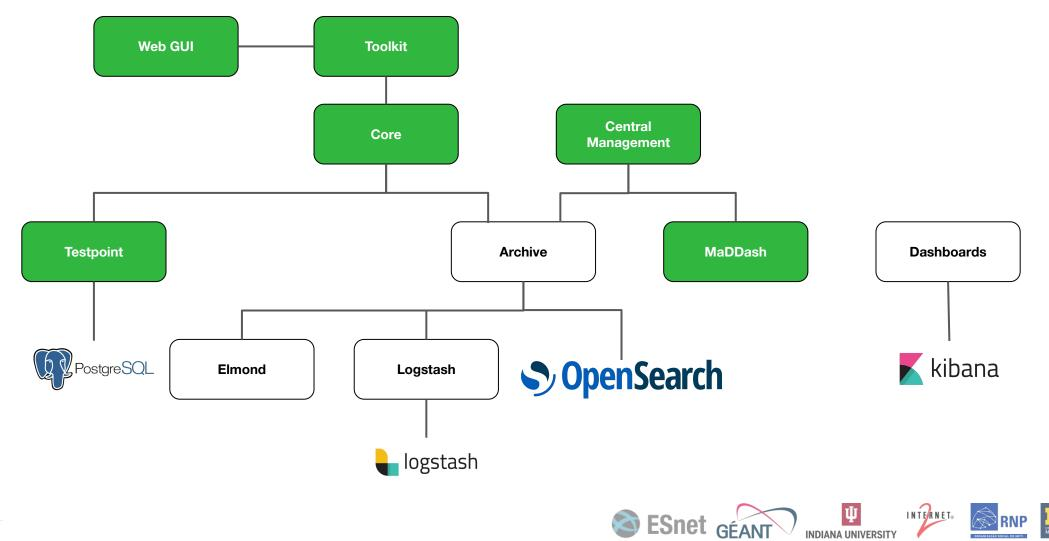
### Packages relationship 4.x







## Packages relationship 5.x





# Elmond

 Converts Esmond queries to queries understood by Elastic

Python 3 Flask application

```
{
    "ELASTIC_HOSTS": [
        "https://admin:5y3...MsI@localhost:9200"
],
    "ELASTIC_PARAMS": {
        "use_ssl": true,
        "ca_certs": "/etc/elasticsearch/root-ca.pem",
        "client_cert": "/etc/elasticsearch/admin.pem",
        "client_key": "/etc/elasticsearch/admin-key.pem"
    },
    "PROXY_PATH": "/esmond/perfsonar/archive",
    "FORCE_HTTPS_URLS": true,
    [...]
}
```

/etc/perfsonar/elmond/elmond.conf





# Logstash

- The perfSONAR Logstash pipeline used to enrich data before archiving
- 1. Input (IP/port)
- 2. Build pscheduler object
- 3. Normalize IP addresses
- 4. Convert ISO8601 durations to seconds
- 5. Lookup GeoIP information
- 6. Process each type of task
- 7. Output (index template)

## Logstash environment variables.
log\_level=info
opensearch\_output\_host=https://localhost:9200
opensearch\_output\_user=pscheduler\_logstash
opensearch\_output\_password=pscheduler\_logstash

/etc/perfsonar/logstash/logstash\_sysconfig

input { http { host => "localhost" port => "11283" # ACII 112=p, 83=S

/usr/lib/perfsonar/logstash/pipeline/\*





# Archive

- The perfSONAR Measurement Archive based on OpenSearch
- Configures Elmond to connect to OpenSearch
- Configures OpenSearch security
  - certificates and user permissions
- Configures ISM policy for pscheduler index







# Questions and Answers

Question and answer icon by iconosphere from The Noun Project








19





# Thanks!

For more information, please visit our web site: https://www.perfsonar.net

Thanks icon by priyanka from The Noun Project

perfSONAR is developed by a partnership of



©2022 The perfSONAR Project and its Contributors • Licensed CC BY-SA 4.0 • https://www.perfsonar.net