

NRENs Education Services and Activities

Survey 2022

Dragana Kupres (CARNET) Gyöngyi Horváth (GÉANT)

TNC22, Trieste, Italy
13 June 2022



NRENs educational activities and services survey

Objectives

- Create an overview of NRENs educational activities and services
- Identify common challenges and strategic goals to work together

Education services

- Services for teaching and learning (D/VLE, LMS, VC, digital assessment and other services supporting teachers and students)
- Services for administration and organisation of education institutions (virtual campus, student management system, T&I, etc)





Educational services

Digital Learning Environment

Student Management Systems Online, blended and remote delivery of education

Providing e-Content

Video Conferencing For education

T&I for education

Open badges, digital credentialling Inhouse built tools by your NREN for digital learning

Educational
Data mining and
Analytics

Learning Analytics

Digital assessment and testing

Anti-plagiarism



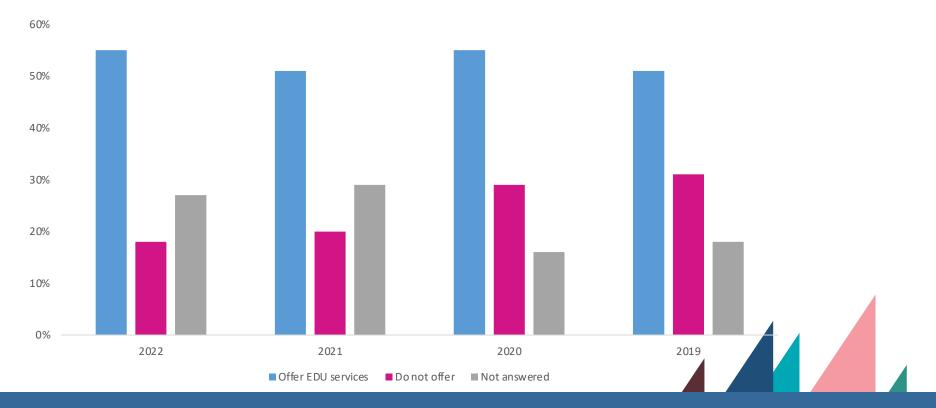
NRENs educational activities and services survey

Methodology

- Survey of 22 questions (Surveymonkey)
- Authors: TF-EDU Steering Committee
- Sent to: GÉANT and global NRENs, RENs and community members
- Collection: March April, 2022.
- 46 responses:
 - 38 GÉANT and EAP NRENs <- analysis
 - 7 global NRENs <- open ended questions analysis
 - 1 HE (excluded)

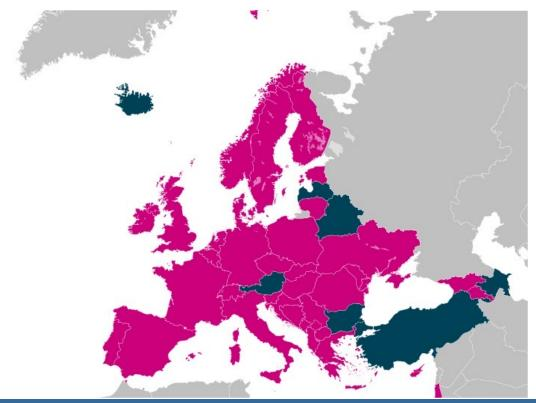


NRENs provide educational services 2019-2020-2021-2022





GÉANT NRENs educational services





Level of education 2022

	2022	2021	2020	2019
Level 8 - Doctorate or equivalent level	24	22	23	20
Level 7 - Masters or equivalent level	24	23	24	20
Level 6 - Bachelors or equivalent level	24	23	23	20
Level 5 - Short-cycle tertiary education	16	13	15	N/A
Level 4 - Post-secondary non-tertiary ed	13	10	12	N/A
Levels 2 and 3: Secondary education	17	15	11	9
Level 1: Primary or basic education	12	9	7	7
Level 0: Pre-primary education	8	6	4	4



Country	8	7	6	5	4	3	2	1
Armenia								
Belgium								
Croatia								
Czech R.								
Estonia								
Finland								
France								
Germany								
Hungary								
Ireland								
Israel								
Italy								
Kyrgyzstan								
Luxembourg								
Moldova								
Montenegro								
Netherlands								
Norway								
Poland								
Portugal								
Serbia								
Slovakia								
Slovenia								
Spain								
Switzerland								
UK								
Total	24	24	24	16	13	17	12	8

Education service levels

Initiative level

Informal joint exploration of an idea by an expert group. In most cases there is some investment to explore this initiative further, supporting the NREN's participation in this initiative.

Project level

Formal joint follow up of an initiative with a project owner and a budget.

Service level

An integrated service implemented by the NREN.

Phase out

The service is no longer required.



			Online or		Open badges,		Student	T&I for		Videoconfere	Support	In-house
	Digital Learning		blended	Digital	digital	Learning			Educational	ncing for	Offshore	built
Country	Environments	e-Content	education	assessment	credentialing	Analytics			data mining		students	tools
Albania		Content	Cuacation		or cucitating	1	5,510	4	4	- Caracterion	1	10013
Armenia				1		_		4	_		_	_
Austria	_		-	_	_					_		
Azerbaijan	1	1	1	1		1		1				
Belarus			_	_		_		_				
Belgium					4		4	4		1		
Croatia		1		1		1			1			1
Cyprus				-	_			_				
Czech Republic	1	1						1		1		
Denmark	→	-	-			-		_		_		
Estonia						1		1	1	1		1
Finland		—	1	—		—		-			1	
France		_	-	_		+		-		_		
		1		1		-	1	-		1	1	1
Georgia	_					-		1				_
Germany										-		
Greece		-	1		1	1	1	1	1	1		
Hungary			_			_		_		_		
Iceland						1	1	1	1	A	1	
Ireland		<u> </u>		1	<u> </u>		_	~	 _		_	1
Israel		4		_	_	_			_			_
Italy	_	_	_							_		
Kosovo												
Kyrgysztan	•		1	1			1	4		4		1
Lithuania	_			_			_			_		_
Luxembourg	4	4	4	•	1		1	4	1	4	4	
Macedonia (FYR)	*	-	_					4		-	-	
Moldova		-	4		1	1	4	4	4	4	-	4
Montenegro		- A	4	*	4	-	-		4	_		
Netherlands		-	-		*	-	4	8			1	4
Norway	X	- 4	-	*	→ 	-	4			*	_	-
Poland				-	 	-	-		1	- 4		
Portugal						-	_			- 4		
Serbia		4	-				1	4		- 4		
Slovakia			-	1	1	-	_					
				-		-		-	1	- 4	1	1
Slovenia						_		-				₩
Spain		_										
Sweden										_		
Switzerland												
Tajikistan	1											
Turkey							1		•			
Ukraine												
United Kingdom												

Service level growing

Project level growing

1 Inititative level growing

Service level stable

Phasing out

Trends

Significant increase in uptake:

- T&I for education
- Videoconference for education
- Digital Learning environment
- E-Content

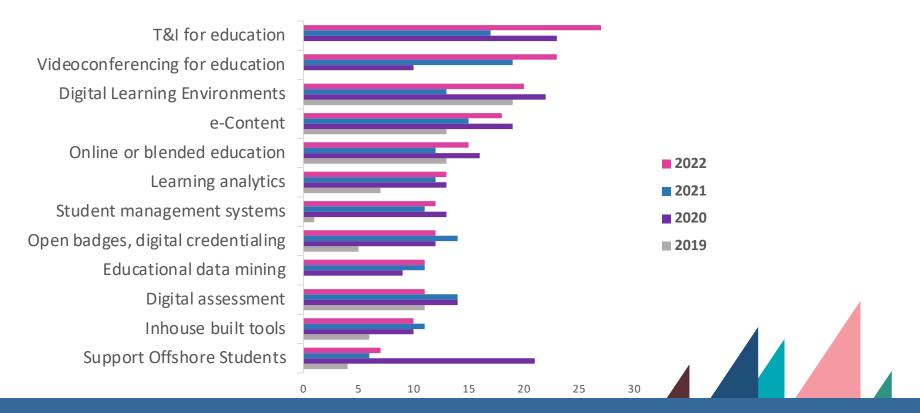
Moderate increase in uptake:

Open badges, digital credentialing

	Digital Learning Environments	e-Content	Online or blended education	Digital assessment	Open badges, digital credentialing	Learning Analytics	Student Manag. System	T&I for educatio n	Educational data mining		Offshore students	In-house built tools	•	Service level growing Project level growing Inititative level growing
Albania	1	1	1		1	1		1	1	1	1	1		Service level stable
rmenia	1	1	1		1					1			_	
ustria														Phasing out
zerbaijan	<u></u>	1	1	1		1		1					-	
elarus														
elgium					1					1			1	
roatia		1		1	-	1			-			1	1	
yprus			_										1	
zech Republic	1	1						1		1				Till i
enmark	1	1											1	
stonia			_			1		1	-	1		1		
inland	1		1					1	1		1		1	188
rance	T							1			_	_	1	250
eorgia		1		1			1	_		-	1	1	1	/ ITU
ermany								1		1				
reece			_					_		_			1	
ungary	1	1	1		1	1	1	1	1	1				
eland							_	_		_			1	
eland			_			1	1	1			1	_	1	
rael		- 1		1	1	1		1	1	1		1	1	
aly	1	-	1					10		1			1	
osovo														
yrgysztan			_				_	_		_			1	
ithuania	1		1	1			1	1		1		1		
uxembourg							_			_			1	
Macedonia (FYR)	- 1	1	1	1	1		1	- 1	1	1	1		1	
foldova		T_			_	_	_	- 1	_	T_	1		1	
Montenegro		T	1		T	T	1	1	1	-1	1	1	1	
etherlands	1	- T	T-			- T	- T	- 9	T	-			1	
lorway		1	T T		- X -	1 1	- X	1	-1		1	1	1	
oland		- T	_ I		- X -	T	<u>T</u>	1	_	T T		1	1	ALL 100 A 11111
ortugal		1		1	1	11	1	1	1	1	-	-1	1	The second second
erbia	1		_				•	_ T		T	_		1	400
lovakia	1	1	1		_	-	1	- 1		- 1	-		1	1001
lovenia		T_	_ T	1	T T	1	_	T	_	- 1			1 4	0101
pain	1		1		1	1		1	1	1	1	-	. 4	0110
weden					1			- 1		1		1		
witzerland										1				
ajikistan						-								
urkey								_					4	0110
kraine nited Kingdom	1					_		_			•			GÉANT V

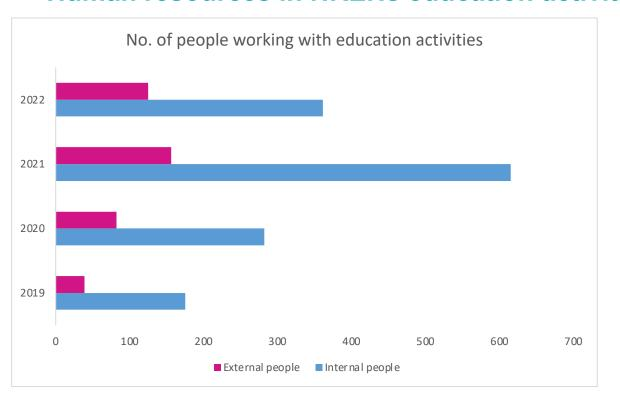


NREN educational services 2019 - 2020 - 2021 - 2022

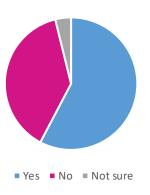




Human resources in NRENs education activities



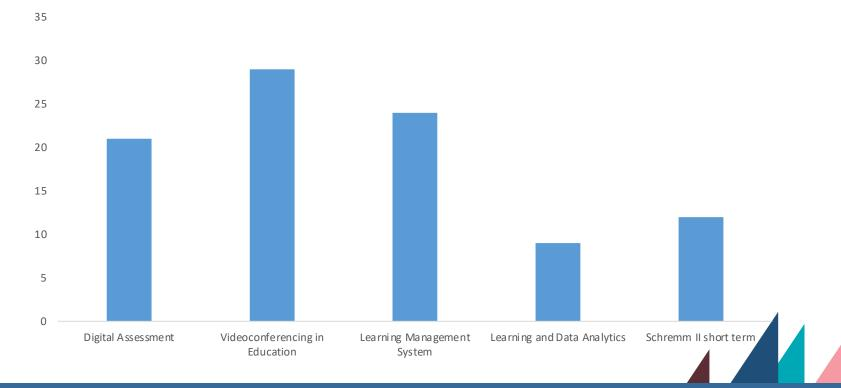








Interest for collaboration areas





Reflections

- Reflecting on 2021:
 - What happened to your organisation in 2021?
 - How did your organisation respond?
- Planning for 2022: What will you take forward into 2022?
- Horizon planning: What will you take forward longer term? What timescales/horizons are you working to (immediate, medium term or ten years)?





Reflections

2020

EXPONENTIAL GROWTH

Huge increase in needs and interest in education services

CAPACITIES & RESOURCES

Overload Lack of resources

SCALING UP

Videoconferencing Moodle

"Online education became more strategic"

2021

REALLOCATION OF RESOURCES

SUPPORT

NEW SERVICES AND PROJECTS

CHALLENGES

Funding People Insecurities

2022

DEVELOPING NEW STRATEGIES for education

Long-term Mid term

UPGRADE/DEVELOP NEW SERVICES

FUNDING dependent!



SUPPORT ONLINE AND HYBRID LEARNING

Collecting requirements
Transition to hybrid learning
Regular online trainings

CHALLENGES

Funding
People
Insecurities

TRANSFORMATION

Maturing online and hybrid learning

"The pandemic has forever changed the education"

ORGANISATIONAL STRATEGIES

RESTRUCTURING

Mergers

Downsizing
Continuing growth @slower pace
Funding, People

STRATEGIC PLANNING

Mid term New strategies

New investments planning todo

"Better use our international (NREN) community - we are facing common challenges time and again, but seem to keep inventing our own wheels"

SERVICES

Video services - virtual and augmented reality, webRTC, interactive video, streaming platform

LA

Moodle aaS
Digital certificates, open badges
Data platform for T&L
Assessment for learning
Security for edu

EXPANDING RESOURCES

Service demand (exponential increase)
Increasing capacities
Additional resources and activities
Infrastructure upgrades



Discussion

Do you have similar experiences? Any different one?

Do you still see the increase in demand for education services? Has it stabilized?

How are your organisations responding to present demand?







Thank you Any Questions?

SUBSCRIBE TO OUR MAILING LIST: https://lists.geant.org/sympa/subscribe/tf-edu





