

EAPLab and eduroam

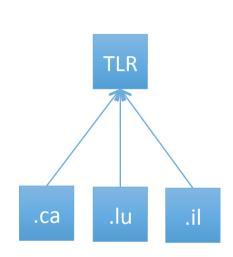
Integration Strategy

Stefan WinterSENSE, GN4-1 SA5 T4
R&D Engineer, RESTENA Foundation

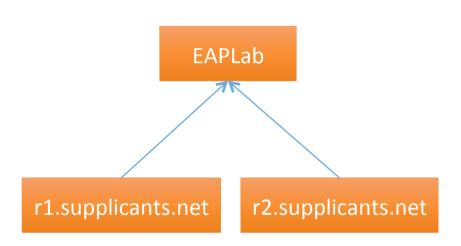
Mobility Day discussion, Prague 16 Jun 2016

eduroam and EAPLab: current





eduroam: All academic IdPs



EAPLab:

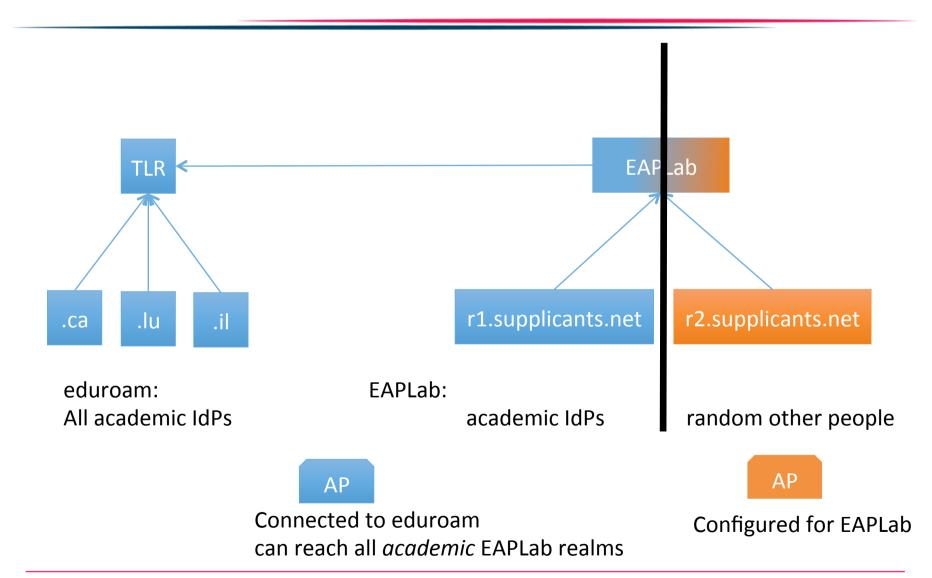
Mixed audience, academic IdPs and random other people

AP

Choose: either/or MANUAL RECONFIG

eduroam and EAPLab: integration





Drawing the line: How?



- How?
- *.supplicants.net is routed to EAPLab
- EAPLab makes determination whether one of its realms is eduroamaffiliated or not
 - Easy: if the admin of an EAPLab realm is an eduroam CAT IdP admin, link is established
- For requests coming in from eduroam proxies:
 - If eduroam-affiliated admin, authenticate
 - If not, reject

Benefits



- This allows using the EAPLab test facilities WITHOUT Access Point reconfiguration
- I.e. simply type in an EAPLab username/password in your device-to-betested in a production eduroam SP, and be connected with the EAPLab testing IdP side
- Encourages eduroam admins towards testing devices and anomalies without risking/changing their own production IdP setup
 - Especially useful when doing disruptive tests, like to find out how a device reacts to a bogus server certificate

Networks · Services · People www.geant.org





Networks · Services · People www.geant.org